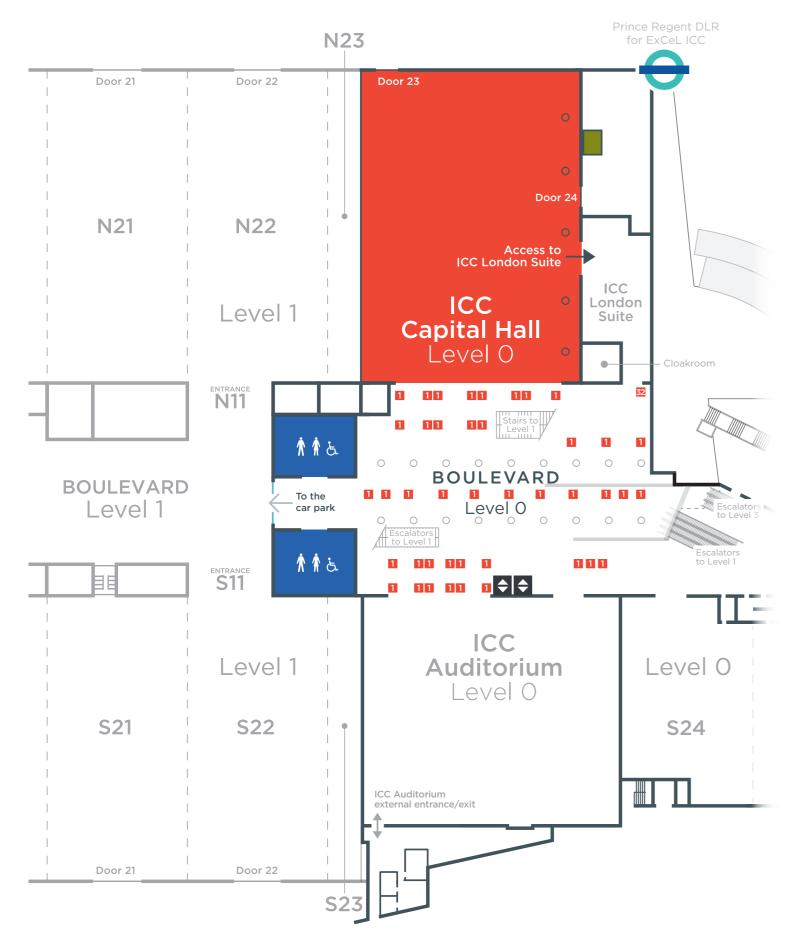
## ICC Capital Hall

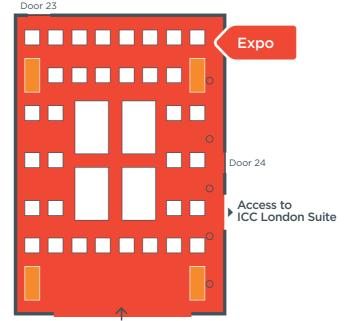
Level (



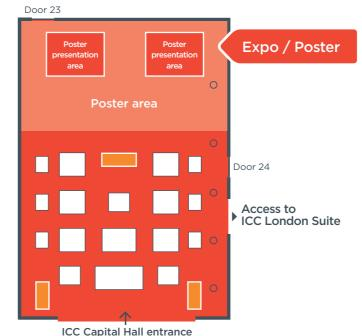
## Floor plan examples

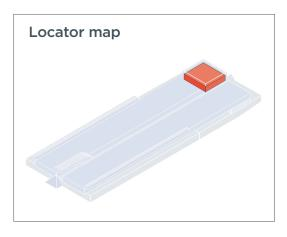






ICC Capital Hall entrance





## **Key features**

- Banquet for up to 2,700 guests
- Reception for up to 5,000 guests
- 4,518m<sup>2</sup> space
- 86.36m (l) x 52.31m (w) x 10.0m (h)
- Lorry Doors (Door 23 and Door 24)
- Door 24: 8.0m (w) x 5.2m (h)
- Door 23: 7.2m (w) x 2.8m (h)
- $\bullet$  Floor weight loading: 18 kN/m<sup>2</sup>
- Permament cabling including IT, electric, water, waste, compressed air, gas
- Serviced by underfloor ducts every 5.0m North to South and 3.0m East to West
- Production Kitchen (1,792m²)
- Easy Access to and from the ICC Auditorium and direct access into ICC London Suite
- Organiser office
- Heating and cooling
- Boulevard: 1,705m²

## Key

1 Floor box type 1 2x 13 AMP sockets 4x jack plugs

32 AMP single phase supply

Organiser office

○ Columns

Toilets

**∱** Male

Female

Accessible

Public lifts

Tables & chairs (using 5ft round tables)

17

Exhibition stands

Catering

ExCel London Vital Statistics